

800 Series Dryer with Home Connect® - WQB245AXUC



WQB245AXUC Pearl Steel

The 800 Series dryer is a perfect companion to the 800 series washer, matching in quality, performance and design.

	Capacity
Features & Benefits	Capacity
With the Home Connect <sup>®</sup> app, control and monitor your appliance remotely and receive helpful notifications on your smart device, including when a cycle is complete.	Design Ele
	Door ring
	Control typ
	Dial
The heat pump dryer with	Bosch logo
Self-cleaning Condenser™ rinses lint with every cycle and simplifies dryer maintenance.	Technical I
	Energy sou
Reduce wrinkles and	Watts
minimize ironing with new	Circuit bre
Steam Restore feature.	Volts
The 4.0 cu. ft. drum has a large capacity to fit a	Current
variety of loads.	Frequency



General Properties	
Dryer type	Heat Pump
Drum material	Stainless Steel
Interior light	Yes (LED)
Ventless drying (no ducting)	Yes
Stackable	Yes with Stacking Kit Accessory
Silence level	62 dBA
Programs (No.), [Special]	(13) [Steam Restore, Sportswear]
Options (No.), [Special]	(8) [Smart Dry, Dryness Level]
Home Connect® (Wi-Fi enabled)	Yes
Energy consumption	125 kWh/yr
ENERGY STAR® Certified	Most Efficient 2025
Capacity	
Capacity	4.0 cu. ft.
Capacity Design Elements	4.0 cu. ft.
	4.0 cu. ft. Chrome
Design Elements	
Design Elements Door ring	Chrome Premium LED
Design Elements Door ring Control type	Chrome Premium LED touch Illuminated jog dial
Design ElementsDoor ringControl typeDial	Chrome Premium LED touch Illuminated jog dial
Design ElementsDoor ringControl typeDialBosch logo on door glass	Chrome Premium LED touch Illuminated jog dial
Design Elements Door ring Control type Dial Bosch logo on door glass Technical Details	Chrome Premium LED touch Illuminated jog dial Yes
Design ElementsDoor ringControl typeDialBosch logo on door glassTechnical DetailsEnergy source	Chrome Premium LED touch Illuminated jog dial Yes Electric
Design ElementsDoor ringControl typeDialBosch logo on door glassTechnical DetailsEnergy sourceWatts	Chrome Premium LED touch Illuminated jog dial Yes Electric 900 W
Design ElementsDoor ringControl typeDialBosch logo on door glassTechnical DetailsEnergy sourceWattsCircuit breaker	Chrome Premium LED touch Illuminated jog dial Yes Lectric 900 W 15 A*
Design ElementsDoor ringControl typeDialBosch logo on door glassTechnical DetailsEnergy sourceWattsCircuit breakerVolts	Chrome Premium LED touch Illuminated jog dial Yes Electric 900 W 15 A* 208/220-240 V
Design ElementsDoor ringControl typeDialBosch logo on door glassTechnical DetailsEnergy sourceWattsCircuit breakerVoltsCurrent	Chrome Chrome Premium LED touch Illuminated jog dial Yes Electric 900 W 15 A* 208/220-240 V

Dimensions & Weight		
Overall appliance dimensions (HxWxD)	33 1/4" x 23 1/2" x 26"	
Net weight	128 lbs	
Minimum stack height	67 3/4"	
<ul> <li><sup>†</sup>ADA compliance</li> <li>– Meets ADA height and access requirements when installed on pedestal.</li> <li>– Meets ADA operable parts requirements for controls and lint filter.</li> </ul>		
Accessories		
Dryer Stacki	ng Kits	
WTZ2750XUCWTZ2751XUCWTZSB3XUCKit w/ShelfKit w/out ShelfKit w/Brackets		
Necessary only when stacking a matching Bosch dryer on top of washer. Shown here for reference only.		
Power Adap	enters	
WTZPA20UC 4-Prong	WTZPA30US 3-Prong	
<ul> <li>Bosch Dryers are supplied with WTZPA20UC adapter to fit a standard 4-Prong, 30A, Dryer receptacle (NEMA 14-30R) to power both Bosch Washers and Dryers.</li> <li>Note: - 3-Prong Adapter may be ordered directly from Bosch (not supplied with Washer or Dryer).</li> <li>Use of two individual NEMA 6-15R or 6-20R receptacles/circuits may be used as alternative means to power Washer and Dryer.</li> </ul>		
WTZPW2XD Dryer Pedestal		
	<b>WMZ20600</b> Drying Rack	

\*Stated circuit breaker size is if the appliance is plugged into an individual 240/208V, 15A minimum branch circuit.

Door hinge

Drain hose length

To be fully ADA compliant, these units must be installed according to ADA guidelines. Please check current ADA requirements for guidance on installation.

Accessories: To purchase Bosch accessories, cleaners & parts please visit www.bosch-home.com/us/store or call 1-800-944-2904 (Mon to Fri 5 am to 6 pm PST, Sat 6 am to 3 pm PST). Notes: All height, width and depth dimensions are shown in inches. BSH reserves the absolute and unrestricted right to change product materials and specifications, at any time, without notice. Consult the product's installation instructions for final dimensional data and other details prior to making cutout. Warranties: Please see Use & Care manual or Bosch website for statement of limited warranty.

78" (Full Length)

Right Side

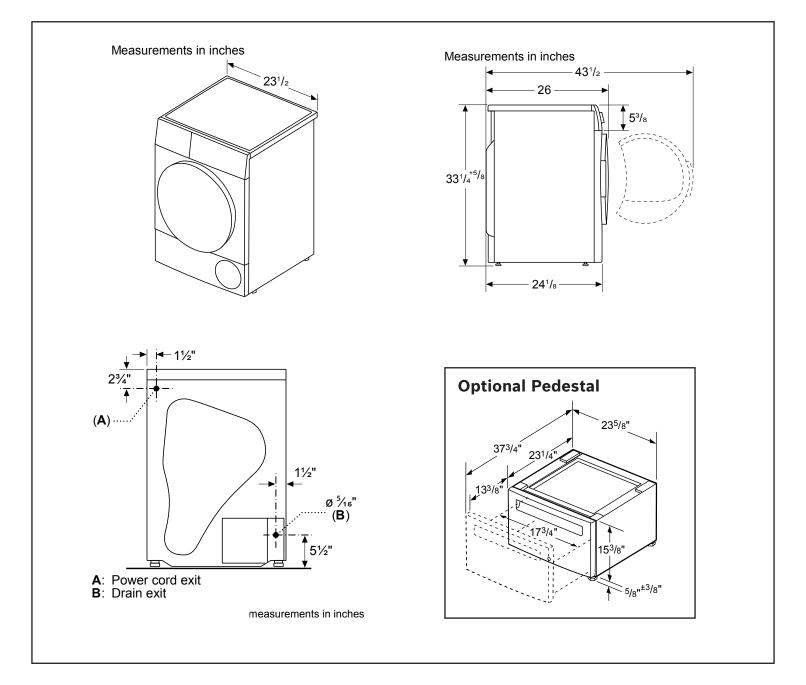
(Reversible)

For more information on our entire line of products, go to www.bosch-home.com/us or call 1-800-944-2904

BOSCH

800 Series Dryer with Home Connect® - WQB245AXUC

### **Installation Details**

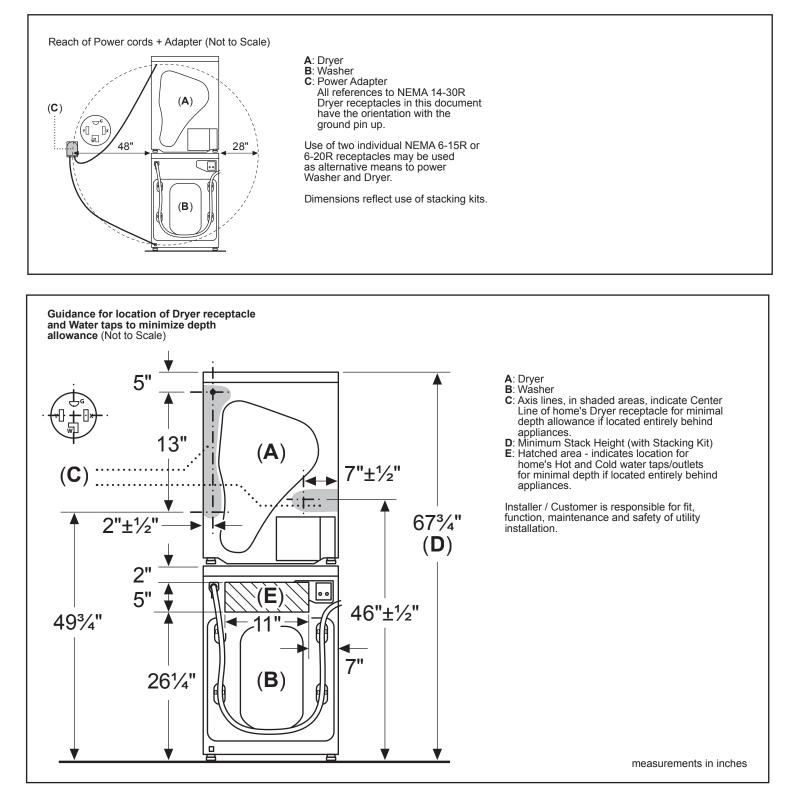


Accessories: To purchase Bosch accessories, cleaners & parts please visit www.bosch-home.com/us/store or call 1-800-944-2904 (Mon to Fri 5 am to 6 pm PST, Sat 6 am to 3 pm PST). Notes: All height, width and depth dimensions are shown in inches. BSH reserves the absolute and unrestricted right to change product materials and specifications, at any time, without notice. Consult the product's installation instructions for final dimensional data and other details prior to making cutout. Warranties: Please see Use & Care manual or Bosch website for statement of limited warranty.

For more information on our entire line of products, go to www.bosch-home.com/us or call 1-800-944-2904

800 Series Dryer with Home Connect® - WQB245AXUC

#### **Installation Details**



Accessories: To purchase Bosch accessories, cleaners & parts please visit www.bosch-home.com/us/store or call 1-800-944-2904 (Mon to Fri 5 am to 6 pm PST, Sat 6 am to 3 pm PST). Notes: All height, width and depth dimensions are shown in inches. BSH reserves the absolute and unrestricted right to change product materials and specifications, at any time, without notice. Consult the product's installation instructions for final dimensional data and other details prior to making cutout. Warranties: Please see Use & Care manual or Bosch website for statement of limited warranty.

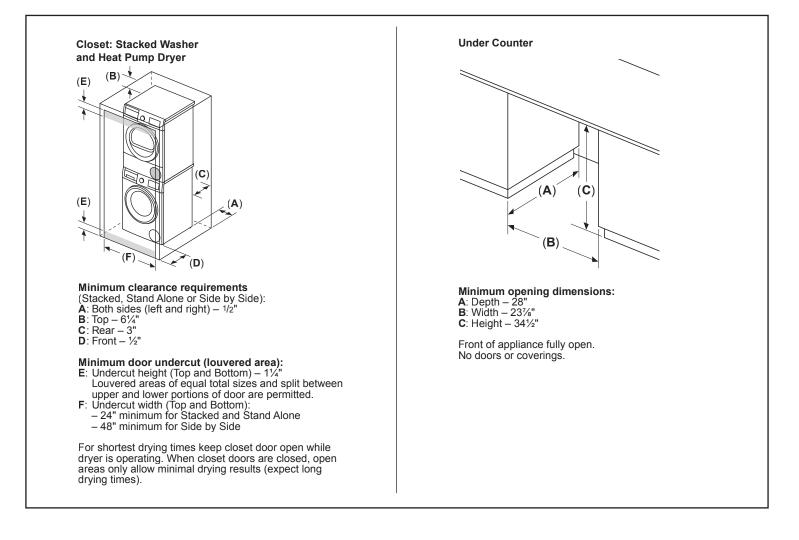
For more information on our entire line of products, go to www.bosch-home.com/us or call 1-800-944-2904



800 Series Dryer with Home Connect® - WQB245AXUC



### **Installation Details**



Accessories: To purchase Bosch accessories, cleaners & parts please visit www.bosch-home.com/us/store or call 1-800-944-2904 (Mon to Fri 5 am to 6 pm PST, Sat 6 am to 3 pm PST). Notes: All height, width and depth dimensions are shown in inches. BSH reserves the absolute and unrestricted right to change product materials and specifications, at any time, without notice. Consult the product's installation instructions for final dimensional data and other details prior to making cutout. Warranties: Please see Use & Care manual or Bosch website for statement of limited warranty.

For more information on our entire line of products, go to www.bosch-home.com/us or call 1-800-944-2904