36" Induction Cooktop

Benchmark[®] Series – Black NITP660UC





NITP660UC Black

Also available in:

Black with NITP660SUC Stainless Steel Frame

FlexInduction® cooktop allows you to place your cookware wherever you want on the flexible cooking zone.

Features & Benefits

FlexInduction[®] – provides even more flexibility by combining two cooking zones into one larger zone

12" dual-ring center cooking zone for large pots and pans

PowerMove[™] – divides FlexInduction[®] into 3 preset power level zones. Simply move the cookware to change the power level

Home Connect[™] – the easy way to connect your smart device with your Bosch cooktop

| Element Performance | |
|--|-----------------|
| Power of Full Zone Left & Right heating element | 3,300 W |
| Power of Full Zone Left & Right heating element (in boost) | 3,600 W |
| Power of Front Left heating element | 2,200 W |
| Power of Front Left heating element (in boost) | 3,600 W |
| Power of Back Left heating element | 2,200 W |
| Power of Back Left heating element (in boost) | 3,600 W |
| Power of Center heating element | 3,300 / 2,200 W |
| Power of Center heating element (in boost) | 3,700 / 3,400 W |
| Power of Back Right heating element | 2,200 W |
| Power of Back Right heating element (in boost) | 3,600 W |
| Power of Front Right heating element | 2,200 W |
| Power of Front Right heating element (in boost) | 3,600 W |
| Burners with booster | All* |
| Element Size | |
| Dimension of Front Left heating element | 7" x 8" |
| Dimension of Back Left heating element | 7" x 8" |
| Dimension of Center heating element | 12", 9" |
| | |

Dimension of Back Right 7" x 8"

Dimension of Front Right 7" x 8"

heating element

heating element

| General Properties | | |
|---|----------------------------------|--|
| Home Connect™ (Wi-Fi Enabled) | Yes | |
| Controls | PreciseSelect® Touch | |
| Technical Details | | |
| Watts | 12,000 W | |
| Circuit breaker | 50 A | |
| Volts | 208-240 V | |
| Frequency | 60 Hz | |
| Plug type | No plug | |
| Power cord length | 37" | |
| Energy source | Electric | |
| Dimensions & Weight | | |
| Overall appliance dimensions (HxWxD) | 5/16" +4 1/8" x 37" x 21 1/4" | |
| Required cutout size (HxWxD) | 4 1/8" x 34 7/8" x 20" | |
| Minimum distance from counter front | 2 1/4" | |
| Minimum distance from rear wall | 2" | |
| Net weight | 56 lbs | |
| | Accessories–Optional | |



HEZ390210 8" AutoChef® pan



HEZ390220 9" AutoChef® pan



HEZ390230 10" AutoChef® pan



Teppanyaki



17" Non-Stick Induction Grill



🚬 🜔 Home Connect

*For 36" model Boost function may be used simultaneously in 3 zones only. See User Manual.

Accessories: To purchase Bosch accessories, cleaners & parts please visit www.bosch-home.com/us/store or call 1-800-944-2904 (Mon to Fri 5 am to 6 pm PST, Sat 6 am to 3 pm PST). Notes: All height, width and depth dimensions are shown in inches. BSH reserves the absolute and unrestricted right to change product materials and specifications, at any time, without notice. Consult the product's installation instructions for final dimensional data and other details prior to making cutout. Warranties: Please see Use & Care manual or Bosch website for statement of limited warranty.

For more information on our entire line of products, go to www.bosch-home.com/us or call 1-800-944-2904

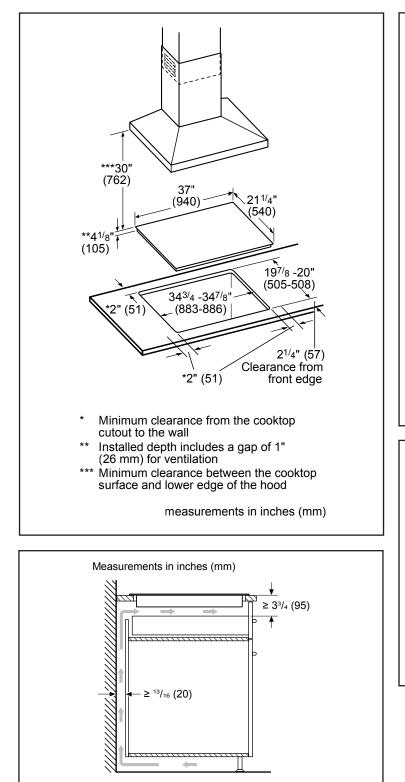
© BSH Home Appliances Corporation. All rights reserved. Bosch is a registered trademark of Robert Bosch GmbH.

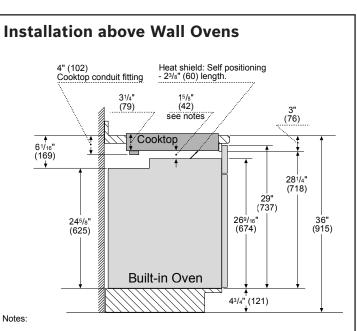
36" Induction Cooktop

Benchmark[®] Series – Black NITP660UC



Installation Details

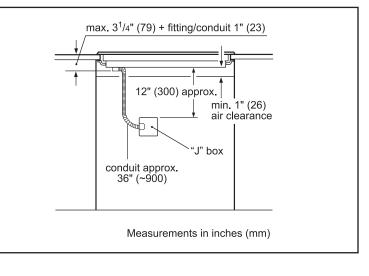




Dimensions based on standard countertop height (36" with $4^{3}\!/\!4$ " toe kick including base plate).

The built-in oven can be installed below the induction cooktop as long as there is a minimum 1" (26) clearance between the bottom of the cooktop and the top of the oven.

measurements in inches (mm)



Accessories: To purchase Bosch accessories, cleaners & parts please visit www.bosch-home.com/us/store or call 1-800-944-2904 (Mon to Fri 5 am to 6 pm PST, Sat 6 am to 3 pm PST). Notes: All height, width and depth dimensions are shown in inches. BSH reserves the absolute and unrestricted right to change product materials and specifications, at any time, without notice. Consult the product's installation instructions for final dimensional data and other details prior to making cutout. Warranties: Please see Use & Care manual or Bosch website for statement of limited warranty.

For more information on our entire line of products, go to www.bosch-home.com/us or call 1-800-944-2904

© BSH Home Appliances Corporation. All rights reserved. Bosch is a registered trademark of Robert Bosch GmbH.