30" Induction Slide-in Range

General Properties

800 Series - Stainless Steel HII8057U





HII8057U Stainless Steel

Also available in: **Black Stainless** HII8047U Steel

The full-depth induction slide-in range allows fast & efficient cooking and has an oven that provides consistent, even baking.

Features & Benefits

Induction cooking is faster and more efficient than gas and electric.

The warming drawer keeps your meals warm and ready to serve.

Convection Pro combines a third heating element with a back fan for even browning and time savings by using multiple racks at one time.

Cooking modes	Bake, Variable Broil (hi & low), Roast, Warm, Proof Dough, Convection Bake, Convection Broil, Convection Roast, Convection Multi-Rack, Convection Conversion, Pizza, Temperature Probe, Fast Preheat, Sabbath		
Cleaning type		Self clean	
Interior light		1	
Kitchen timer		Yes	
Drawer type		Warming drawer	
Oven Performance			
Bake / broil element watts		2,400 / 3,800 W	
Convection element watts		2,000 W	
Element Performance			
Total cooktop elements		4	
Power of front left element watts		1,400 W (2,200 w/ boost)	
Power of back left element watts		2,200 W (3,700 w/ boost)	
Power of back right element watts		2,600 W (3,700 w/ boost)	
Power of front right element watts		1,400 W (2,200 w/ boost)	
Element Size			
Dimension of front left heating element		6"	
Dimension of back left heating element		9"	
Dimension of back right heating element		11"	
Dimension of front right heating element		6"	

Technical Details		
Watts	11,700 / 14,000 W	
Circuit breaker	40 A	
Volts	208 V / 240 V	
Frequency	60 Hz	
Plug type	N/A	
Energy source	Electric	
Dimensions & Weight		
Overall appliance dimensions (HxWxD)	36 1/2"-38" x 31 1/2" x 28 7/8"	
Required cutout size (HxWxD)	35 1/2"-37" x 30" x 25"	
Adjustable range height	1 1/2"	
Oven cavity size	4.6 cu. ft.	
Overall oven interior dimensions (HxWxD)	17 13/16" x 24 1/8" x 18"	
Usable oven interior dimensions (HxWxD)	12 5/16" x 23 1/4" x 15 1/4"	
Net weight	239 lbs	
Accessories—Included		

Accessories—Included

Use and care manual, installation guide, temperature probe, 3 standard racks

Accessories-Optional





HEZ390210 8" AutoChef® pan for 6" element



9" AutoChef® pan for 7" element





Accessories: To purchase Bosch accessories, cleaners & parts please visit www.bosch-home.com/us/store or call 1-800-944-2904 (Mon to Fri 5 am to 6 pm PST). Sat 6 am to 3 pm PST). Notes: All height, width and depth dimensions are shown in inches. BSH reserves the absolute and unrestricted right to change product materials and specifications, at any time, without notice. Consult the product's installation instructions for final dimensional data and other details prior to making cutout.

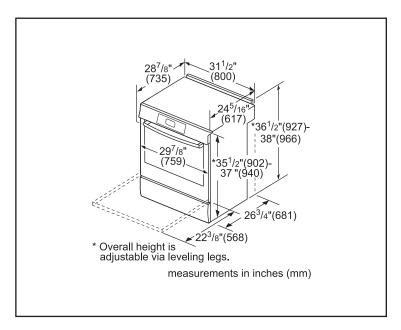
Warranties: Please see Use & Care manual or Bosch website for statement of limited warranty.

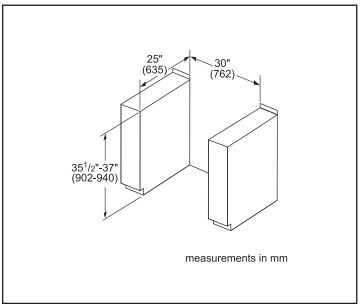
30" Induction Slide-in Range

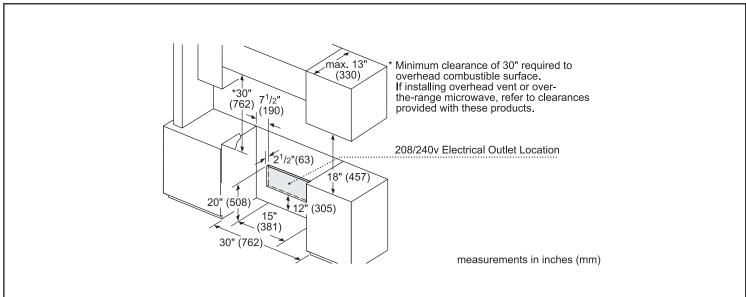
800 Series - Stainless Steel HII8057U



Installation Details







Accessories: To purchase Bosch accessories, cleaners & parts please visit www.bosch-home.com/us/store or call 1-800-944-2904 (Mon to Fri 5 am to 6 pm PST, Sat 6 am to 3 pm PST).

Notes: All height, width and depth dimensions are shown in inches. BSH reserves the absolute and unrestricted right to change product materials and specifications, at any time, without notice. Consult the product's installation instructions for final dimensional data and other details prior to making cutout.

Warranties: Please see Use & Care manual or Bosch website for statement of limited warranty.