30" Electric Cooktop

800 Series - Black with Stainless Steel Frame NET8069SUC





NET8069SUC Black with Stainless Steel Frame

Also available in: Frameless NET8069UC

The 800 Series electric cooktop is sleek in design, and features SpeedBoost® which adds even more power to speed up the cooking process.

Features & Benefits

Bridge element accommodates oblong pans and many diameters of cookware.

The smooth ceramic glass surface makes cooking and cleaning especially easy.

SpeedBoost® offers shorter heat-up times for liquids.

PreciseSelect® offers 17 different direct cooking level settings.

Element Performance	
Power of Front Left heating element	1,800 W
Power of Back Left heating element	1,800 W
Power of Back Right heating element	3,600 / 1,400 W
Power of Front Right heating element	1,200 W
Element Size	
Dimension of Front Left heating element	7"
Dimension of Back Left heating element	7"
Dimension of Back Right heating element	9", 6"
Dimension of Front Right heating element	6"
Technical Details	
Watts	8,300 W
Circuit breaker	40 A
Volts	208-240 V
Frequency	60 Hz
Plug type	No plug
Energy source	Electric

1/4" +4" x 31" x 21 1/4"
4" x 28 7/8" x 20"
2 1/4"
2"
27 lbs

Accessories — Optional



HEZ390210 8" AutoChef® pan



HEZ390230 10" AutoChef® pan



HEZ390220 9" AutoChef® pan



Accessories: To purchase Bosch accessories, cleaners & parts please visit www.bosch-home.com/us/store or call 1-800-944-2904 (Mon to Fri 5 am to 6 pm PST, Sat 6 am to 3 pm PST).

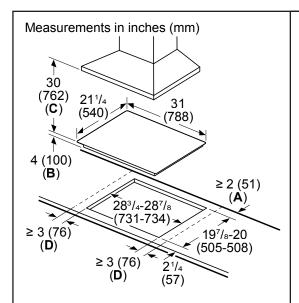
Notes: All height, width and depth dimensions are shown in inches. BSH reserves the absolute and unrestricted right to change product materials and specifications, at any time, without notice. Consult the product's installation instructions for final dimensional data and other details prior to making cutout.

30" Electric Cooktop

800 Series - Black with Stainless Steel Frame NET8069SUC



Installation Details

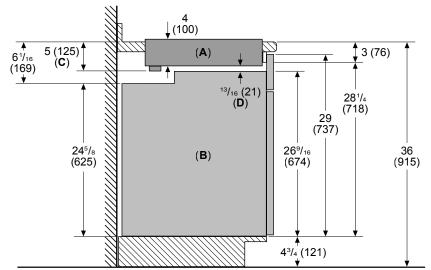


- A: Min. distance from the cooktop cut-out to the wall
- B: Max. recessed depth
- C: Min. distance between the surface of the cooktop and the underside of the ventilation hood
 - This distance can be smaller, check installation instructions of ventilation hood
- **D:** Min. distance from the cooktop cut-out to the side wall

Installation above Wall Ovens

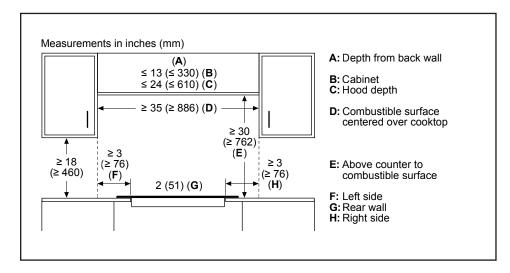
Measurements in inches (mm)

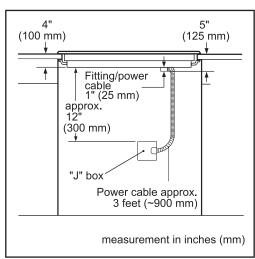
30" (762 mm) Built-in oven – under electric cooktop



- A: Cooktop
- B: Built-in oven
- C: Cooktop conduit fitting
- D: Dimensions based on standard countertop height: 36" (914 mm) with 43/4" (121 mm) toe kick including base plate

The built-in oven can be installed below the electric cooktop as long as there is no contact between the bottom of the cooktop and the top of the oven





Accessories: To purchase Bosch accessories, cleaners & parts please visit www.bosch-home.com/us/store or call 1-800-944-2904 (Mon to Fri 5 am to 6 pm PST, Sat 6 am to 3 pm PST).

Notes: All height, width and depth dimensions are shown in inches. BSH reserves the absolute and unrestricted right to change product materials and specifications, at any time, without notice. Consult the product's installation instructions for final dimensional data and other details prior to making cutout.

Warranties: Please see Use & Care manual or Bosch website for statement of limited warranty.