30" Double Wall Oven Left Swing Door

Benchmark® Series - Stainless Steel HBLP651LUC





HBLP651LUC Stainless Steel

The Bosch wall oven features a SideOpening door for easier cavity access and a highresolution TFT user interface

Features & Benefits

SideOpening door offers better ergonomic access to the oven cavity.

The color TFT control panel with SteelTouch™ buttons is easy to use.

A full-extension telescopic rack offers safe access to the oven cavity.

The wall oven is designed to be installed flush with cabinetry.

Bosch wall ovens are compatible with most competitors' cutouts.

General Properties	
Cooking modes – upper cavity	Bake, Variable Broil (hi & low), Roast, Warm, Sabbath, Proof Dough, Convection Bake, Convection Broil, Convection Roast, Pizza, Multi Rack Genuine European Convection, Convection Conversion, AutoProbe, Fast Preheat, EcoChef, Speed Convection (Frozen Foods)
Cooking modes – lower cavity	Identical to Upper Cavity (Exception: Lower Cavity Does not Feature Temperature Probe and EcoChef)
Cleaning type – upper cavity	Self Clean
Cleaning type – lower cavity	Self Clean
Telescopic rack	1
Illumination type – upper / lower cavity	Halogen
Interior lights – upper cavity	2
Interior lights – lower cavity	2







Oven Performance		
Bake / broil element wattages – upper cavity	2,400 / 3,800 W	
Convection element wattages – upper cavity	2,000 W	
Bake / broil element wattages – lower cavity	2,400 / 3,800 W	
Convection element wattages – lower cavity	2,000 W	
Technical Details		
Watts (W)	9,125 W	
Circuit breaker (A)	40 A	
Volts (V)	240 / 208 V	
Frequency (Hz)	60 Hz	
Power cord length (in)	50"	
Plug type	Fixed Connection, No Plug	
Energy source	Electric	
Dimensions & Weight		
Overall appliance dimensions (HxWxD)(in)	52 1/16" x 29 3/4" x 24 1/2"	
Required cutout size (HxWxD) (in)	49 3/4" - 51 1/2" x 28 1/2" x 23 1/2"	
Oven cavity size – lower cavity (cu. ft.)	4.6	
Overall oven interior dimensions (HxWxD)(in)	17 13/16" x 24 1/8" x 18"	
Usable oven interior dimensions (HxWxD)(in)	12 5/16" x 23 1/4" x 15 1/4"	
Net weight (lbs)	261 lbs	

Accessories-Included

Upper Oven: 1 Telescopic and 2 Standard Oven Racks, Temperature Probe, Broiler Pan Lower Oven: 3 Standard Oven Racks

Accessories-Optional



HEZTR301 30" Telescopic Rack

Accessories: To purchase Bosch accessories, cleaners & parts please visit www.bosch-home.com/us/store or call 1-800-944-2904 (Mon to Fri 5 am to 6 pm PST, Sat 6 am to 3 pm PST).

Notes: All height, width and depth dimensions are shown in inches. BSH reserves the absolute and unrestricted right to change product materials and specifications, at any time, without notice. Consult the product's installation instructions for final dimensional data and other details prior to making cutout.

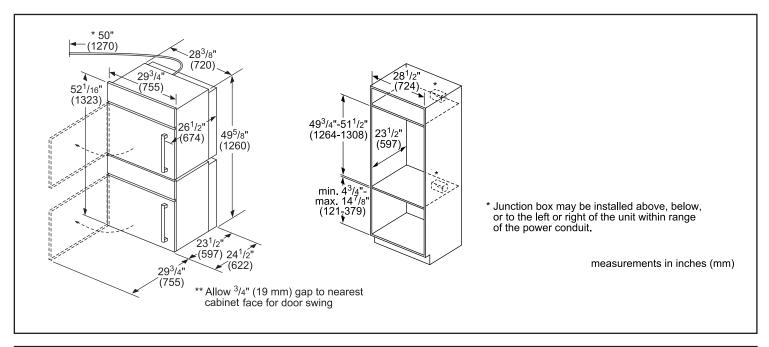
Warranties: Please see Use & Care manual or Bosch website for statement of limited warranty.

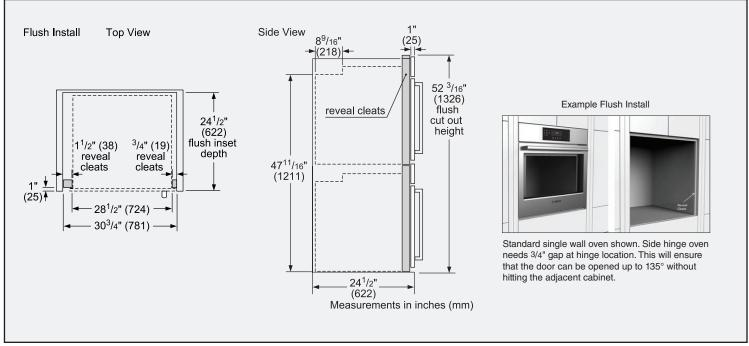
30" Double Wall Oven Left Swing Door

Benchmark® Series - Stainless Steel HBLP651LUC



Installation Details





Accessories: To purchase Bosch accessories, cleaners & parts please visit www.bosch-home.com/us/store or call 1-800-944-2904 (Mon to Fri 5 am to 6 pm PST, Sat 6 am to 3 pm PST).

Notes: All height, width and depth dimensions are shown in inches. BSH reserves the absolute and unrestricted right to change product materials and specifications, at any time, without notice. Consult the product's installation instructions for final dimensional data and other details prior to making cutout.

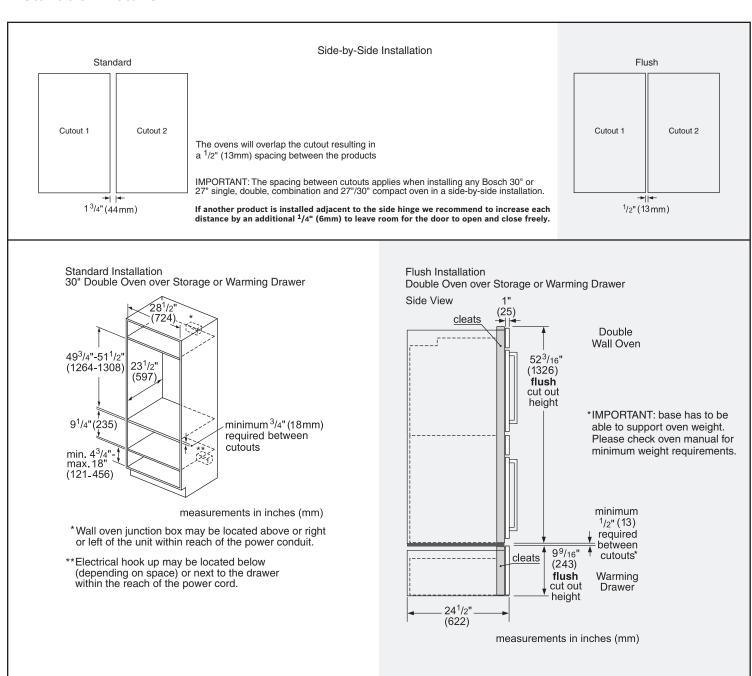
Warranties: Please see Use & Care manual or Bosch website for statement of limited warranty.

30" Double Wall Oven Left Swing Door

Benchmark® Series - Stainless Steel HBLP651LUC



Installation Details



Accessories: To purchase Bosch accessories, cleaners & parts please visit www.bosch-home.com/us/store or call 1-800-944-2904 (Mon to Fri 5 am to 6 pm PST, Sat 6 am to 3 pm PST).

Notes: All height, width and depth dimensions are shown in inches. BSH reserves the absolute and unrestricted right to change product materials and specifications, at any time, without notice. Consult the product's installation instructions for final dimensional data and other details prior to making cutout.

Warranties: Please see Use & Care manual or Bosch website for statement of limited warranty.