# 24" Recessed Handle Dishwasher

300 Series - Stainless Steel SHEM63W55N





SHEM63W55N Stainless Steel

Also available in:

White SHEM63W52N Black SHEM63W56N

The 3rd rack provides the perfect space for silverware and large utensils while its V shape leaves room below for taller items.

#### **Features & Benefits**

44 dBA: dishwasher runs quietly so your kitchen conversations aren't interrupted.

With PrecisionWash™, intelligent sensors and precision spray arms target every item of every load, so dishes come out sparkling clean every time.

The AquaStop® leak protection system contains leaks through a precisely engineered system. If a leak occurs, the system contains it by shutting down operation and pumping out water. So you have the ultimate peace of mind whether you are away or at home.

Number of wash cycles  Number of options  dBA  44  Third rack Rack adjustability Rackmatic®  Tub material Control type Buttons  Concealed water heating element Leak protection system Water softener No  Five-level wash ChildLock Special features Efficiency Water usage per cycle Total annual energy consumption (g)  Capacity Number of place settings  44  44  Third rack Standard 3rd Rack Rackmatic® Stainless Steel ChildLoss Steel  84/7 AquaStop® 24/7 AquaStop®  24/7 AquaStop®  24/7 AquaStop®  35  Extra Dry Option  Efficiency Yes  623.5	General Properties	
dBA Third rack Standard 3rd Rack Rack adjustability Rackmatic® Tub material Stainless Steel Control type Buttons  Concealed water heating element Leak protection system Water softener No Five-level wash Yes ChildLock Yes Special features Extra Dry Option  Efficiency Water usage per cycle Total annual energy consumption (kWh) Total annual water consumption (g)  Capacity  Standard 3rd Rack Standard Standard Steel Stainless Steel  24/7 AquaStop® Stardard 3rd Rack Aschmatic® Stainless Steel Control type  8	Number of wash cycles	5
Third rack Rack adjustability Rackmatic® Tub material Control type Buttons Concealed water heating element Leak protection system Water softener No Five-level wash ChildLock Special features Extra Dry Option  Efficiency Water usage per cycle Total annual energy consumption (kWh)  Total annual water consumption (g)  Capacity  Standard 3rd Rack Rackmatic® Stainless Steel Pyes  Extra Dry AquaStop® Special features Extra Dry Option Fire 1 ENERGY STAR® qualified Yes Total annual energy Capacity	Number of options	4
Rack adjustability Rackmatic® Tub material Stainless Steel Control type Buttons Concealed water heating element Leak protection system Water softener No Five-level wash ChildLock Special features Extra Dry Option  Efficiency Water usage per cycle Energy efficiency class Tier 1  ENERGY STAR® qualified Total annual energy consumption (kWh)  Total annual water consumption (g)  Capacity	dBA	44
Tub material  Control type  Buttons  Concealed water heating element  Leak protection system  Water softener  No  Five-level wash  ChildLock  Special features  Extra Dry Option  Efficiency  Water usage per cycle  Energy efficiency class  Tier 1  ENERGY STAR® qualified  Total annual energy consumption (kWh)  Total annual water consumption (g)  Capacity	Third rack	Standard 3rd Rack
Control type Buttons  Concealed water heating element  Leak protection system 24/7 AquaStop®  Water softener No  Five-level wash Yes  ChildLock Yes  Special features Extra Dry Option  Efficiency  Water usage per cycle 3.5  Energy efficiency class Tier 1  ENERGY STAR® qualified Yes  Total annual energy consumption (kWh)  Total annual water consumption (g)  Capacity	Rack adjustability	Rackmatic®
Concealed water heating element  Leak protection system 24/7 AquaStop®  Water softener No  Five-level wash Yes  ChildLock Yes  Special features Extra Dry Option  Efficiency  Water usage per cycle 3.5  Energy efficiency class Tier 1  ENERGY STAR® qualified Yes  Total annual energy consumption (kWh)  Total annual water consumption (g)  Capacity	Tub material	Stainless Steel
heating element  Leak protection system 24/7 AquaStop®  Water softener No  Five-level wash Yes  ChildLock Yes  Special features Extra Dry Option  Efficiency  Water usage per cycle 3.5  Energy efficiency class Tier 1  ENERGY STAR® qualified Yes  Total annual energy consumption (kWh)  Total annual water consumption (g)  Capacity	Control type	Buttons
Water softener No Five-level wash Yes ChildLock Yes Special features Extra Dry Option  Efficiency Water usage per cycle Energy efficiency class ENERGY STAR® qualified Total annual energy consumption (kWh) Total annual water consumption (g)  Capacity		Yes
Five-level wash  ChildLock  Special features  Extra Dry Option  Efficiency  Water usage per cycle  Energy efficiency class  Energy efficiency class  Tier 1  ENERGY STAR® qualified  Total annual energy consumption (kWh)  Total annual water consumption (g)  Capacity	Leak protection system	24/7 AquaStop®
ChildLock Special features Extra Dry Option  Efficiency Water usage per cycle Energy efficiency class ENERGY STAR® qualified Total annual energy consumption (kWh)  Total annual water consumption (g)  Capacity	Water softener	No
Special features Extra Dry Option  Efficiency  Water usage per cycle 3.5  Energy efficiency class Tier 1  ENERGY STAR® qualified Yes  Total annual energy consumption (kWh)  Total annual water consumption (g)  Capacity	Five-level wash	Yes
Efficiency  Water usage per cycle 3.5  Energy efficiency class Tier 1  ENERGY STAR® qualified Yes  Total annual energy consumption (kWh)  Total annual water consumption (g)  Capacity	ChildLock	Yes
Water usage per cycle 3.5  Energy efficiency class Tier 1  ENERGY STAR® qualified Yes  Total annual energy consumption (kWh)  Total annual water consumption (g)  Capacity	Special features	Extra Dry Option
Energy efficiency class Tier 1  ENERGY STAR® qualified Yes  Total annual energy consumption (kWh)  Total annual water consumption (g)  Capacity	Efficiency	
ENERGY STAR® qualified Yes  Total annual energy consumption (kWh)  Total annual water consumption (g)  Capacity  ENERGY STAR® qualified Yes  269  623.5	Water usage per cycle	3.5
Total annual energy consumption (kWh)  Total annual water consumption (g)  Capacity  269  623.5	Energy efficiency class	Tier 1
consumption (kWh)  Total annual water consumption (g)  Capacity  623.5	ENERGY STAR® qualified	Yes
consumption (g)  Capacity		269
		623.5
Number of place settings 16	Capacity	
· · · ·  - · · · · · · · · · · · · · · ·	Number of place settings	16

5	5
	4
	44
	Standard 3rd Rack
	Rackmatic®
	Stainless Steel
	Buttons
	Yes
1	24/7 AquaStop®
	No
	Yes
	Yes
	Extra Dry Option
	3.5
	Tier 1
ed	Yes
	269
	623.5
ıgs	16



Technical Details		
Watts (W)	1440 W	
Current (A)	12 Amps	
Volts (V)	120 V	
Frequency (Hz)	60 Hz	
Power cord length - Install length from corner of unit	67" 45"	
Minimum water pressure (lb/sin)	14	
Length outlet hose (in)	79"	
Dimensions & Weight		
Overall appliance dimensions (HxWxD) (in)	33 7/8" x 23 9/16" x 23 3/4"	
Required cutout size (HxWxD) (in)	33 7/8" x 23 5/8" x 24"	
Adjustable feet	Yes	
Net weight (lbs)	91 lbs	
Accessories-Optional		
Junction Box	SMZPCJB1UC	
Bosch Dishwasher Water Supply Hose	SMZSH002UC	
Drain Hose Extension Kit	SGZ1010UC	
Silverware Basket US Duo	SMZ4000UC	
Dishwasher Accessory Kit	SMZ5000	
Anti-Tarnish Silverware Cassette	SMZ5002UC	
Edge Protector	SMZEP001UC	





Accessories: To purchase Bosch accessories, cleaners & parts please visit www.bosch-home.com/us/store or call 1-800-944-2904 (Mon to Fri 5 am to 6 pm PST). Sat 6 am to 3 pm PST). Notes: All height, width and depth dimensions are shown in inches. BSH reserves the absolute and unrestricted right to change product materials and specifications, at any time, without notice. Consult the product's installation instructions for final dimensional data and other details prior to making cutout.

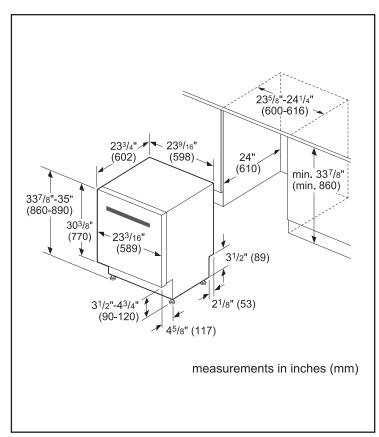
Warranties: Please see Use & Care manual or Bosch website for statement of limited warranty.

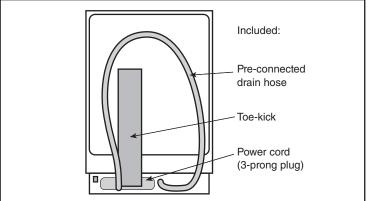
# 24" Recessed Handle Dishwasher

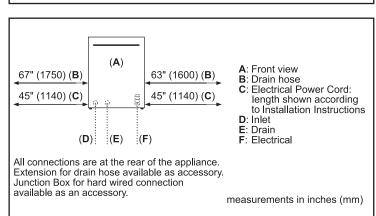
300 Series - Stainless Steel SHEM63W55N

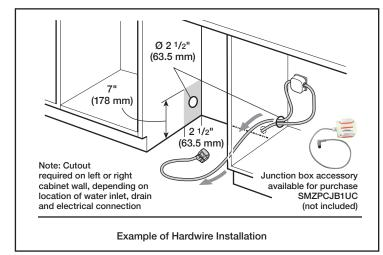


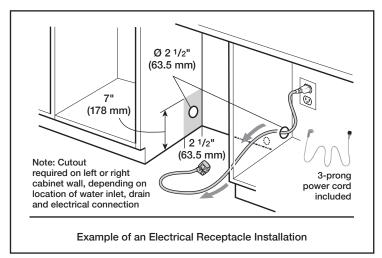
#### **Installation Details**











Accessories: To purchase Bosch accessories, cleaners & parts please visit www.bosch-home.com/us/store or call 1-800-944-2904 (Mon to Fri 5 am to 6 pm PST, Sat 6 am to 3 pm PST).

Notes: All height, width and depth dimensions are shown in inches. BSH reserves the absolute and unrestricted right to change product materials and specifications, at any time, without notice. Consult the product's installation instructions for final dimensional data and other details prior to making cutout.

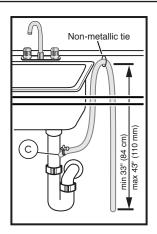
Warranties: Please see Use & Care manual or Bosch website for statement of limited warranty.

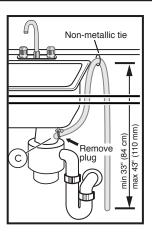
# 24" Recessed Handle Dishwasher

300 Series - Stainless Steel SHEM63W55N



### **Installation Details**





Note: Plumbing installations will vary - refer to local codes. Drain hose included is 79" (201 cm) and can be extended to a maximum of 155 3/4" (396 cm).

Always use the approved drain hose extension kit (SGZ1010UC).

Ensure a portion of the drain hose is raised between min. 33" (84 cm) and max. 43" (110 cm) above the cabinet floor.