30" Dual Fuel Slide-in Range

800 Series - Stainless Steel HDI8054U





HDI8054U Stainless Steel

The full-depth dual fuel slide-in range fits into any freestanding range cutout, and features five burners to cook more dishes at once.

Features & Benefits

The new Bosch slidein range fits in any freestanding range cutout.

Powerful 18,000 BTU center burner speeds cooking time.

At 4.6 cu. ft., a large oven capacity accommodates most pots and pans.

Genuine European convection for even baking results on multiple levels.

The warming drawer keeps everything you cook warm and ready to serve.



General Properties	
Cooking modes	Bake, Variable Broil (hi & low), Roast, Warm, Proof, Convection Bake, Convection Broil, Convection Roast, Convection Multi- Rack, Convection Conversion, Pizza, Meat Probe, Fast Preheat, Sabbath
Cleaning type	Self clean
Type of grate	Cast iron
Knob material	Metal
Drawer type	Warming drawer
Sealed burners	Yes
Oven Performance	
Bake / broil element watts (W)	2,400 / 3,800 W
Convection element watts (W)	2,000 W
Burner Performance	
Total number of cooktop burners	5
Total cooktop (NG / LP) BTU	53,000 / 44,000
Power of front left	10,000 / 8,000
burner (NG / LP) BTU	, , ,
Power of back left burner (NG / LP) BTU	5,000 / 5,000
Power of back left	
Power of back left burner (NG / LP) BTU Power of center burner	5,000 / 5,000
Power of back left burner (NG / LP) BTU Power of center burner (NG / LP) BTU Power of back right	5,000 / 5,000 18,000 / 12,500
Power of back left burner (NG / LP) BTU Power of center burner (NG / LP) BTU Power of back right burner (NG / LP) BTU Power of front right	5,000 / 5,000 18,000 / 12,500 5,000 / 5,000
Power of back left burner (NG / LP) BTU Power of center burner (NG / LP) BTU Power of back right burner (NG / LP) BTU Power of front right burner (NG / LP) BTU	5,000 / 5,000 18,000 / 12,500 5,000 / 5,000

Technical Details (continued)	
Volts (V)	208 V / 240 V
Frequency (Hz)	60 Hz
Plug type	N/A
Cord length (in.)	N/A
Energy source	Mixed Electric / Gas
Gas type	Natural gas 15 mbar (USA)
Alternative gas type	LP 27, 5 mbar (USA)
Dimensions & Weight	
Overall appliance dimensions (HxWxD)(in.)	35 1/2" x 31 1/2" x 28 7/8"
dimensions (HxWxD)(in.) Required cutout size	28 7/8"
dimensions (HxWxD)(in.) Required cutout size (HxWxD) (in.) Adjustable range height	28 7/8" 35 1/2" x 30" x 25"
dimensions (HxWxD)(in.) Required cutout size (HxWxD) (in.) Adjustable range height (in.) Overall Oven Interior Dimensions (HxWxD)	28 7/8" 35 1/2" x 30" x 25" 1 1/2" 17 13/16" x
dimensions (HxWxD)(in.) Required cutout size (HxWxD) (in.) Adjustable range height (in.) Overall Oven Interior Dimensions (HxWxD) (in.) Usable Oven Interior Dimensions (HxWxD)	28 7/8" 35 1/2" x 30" x 25" 1 1/2" 17 13/16" x 24 1/8" x 18" 12 5/16" x 23 1/4"

Accessories-Included

Use and care manual, installation guide, mounting hardware, island trim, meat probe, LP conversion kit, standard racks

Accessories—Optional



HEZTR301 30" Telescopic rack



HEZGR301 Griddle



HEZ298102Wok ring

For help and assistance with Bosch accessories please visit: www.bosch-eshop.com/eshop/bosch/us or call 1-800-944-2904 Mon-Fri 5am to 6pm PST Sat 6am to 3pm PST

Notes: All height, width and depth dimensions are shown in inches. Please refer to installation instructions prior to making cutout. BSH reserves the absolute and unrestricted right to change product materials and specifications, at any time, without notice. Consult the product's installation instructions for final dimensional data and other details. Applicable product warranty can be found in accompanying product literature or you may contact your account manager for further details.

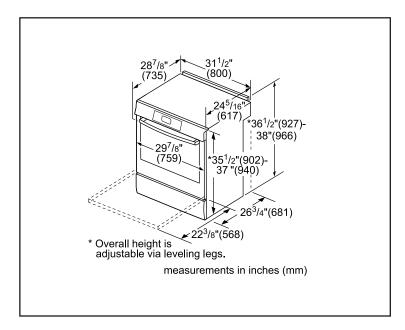
Warranties: Bosch warrants that the Product is free from defects in materials and workmanship for a period of three hundred and sixty-five (365) days from the date of purchase. The foregoing timeline begins to run upon the date of purchase, and shall not be stalled, tolled, extended, or suspended, for any reason whatsoever. This Product is also warranted to be free from cosmetic defects in material and workmanship (such as scratches of stainless steel, paint/porcelain blemishes, chip, dents, or other damage to the finish of the Product, for a period of thirty (30) days from the date of purchase or closing date for new construction. This cosmetic warranty excludes slight color variations due to inherent differences in painted and porcelain parts, as well as differences caused by kitchen lighting, product location, or other similar factors. This cosmetic warranty specifically excludes any display, floor, "As Is", or "B" stock appliances.

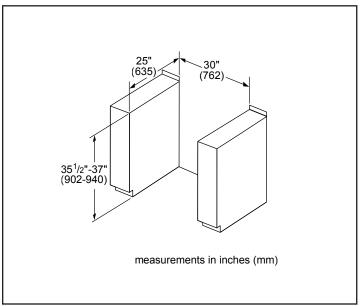
30" Dual Fuel Slide-in Range

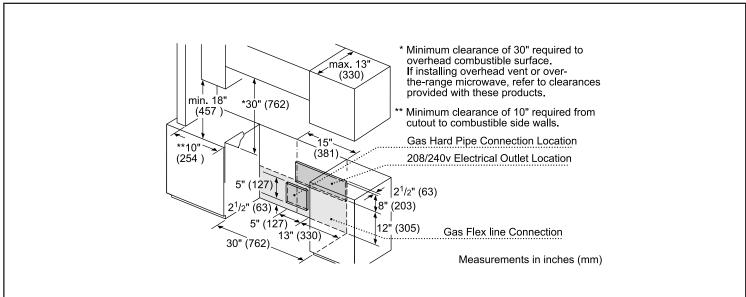
800 Series - Stainless Steel HDI8054U



Installation Details







For help and assistance with Bosch accessories please visit: www.bosch-eshop.com/eshop/bosch/us or call 1-800-944-2904 Mon-Fri 5am to 6pm PST Sat 6am to 3pm PST

Notes: All height, width and depth dimensions are shown in inches. Please refer to installation instructions prior to making cutout. BSH reserves the absolute and unrestricted right to change product materials and specifications, at any time, without notice. Consult the product's installation instructions for final dimensional data and other details. Applicable product warranty can be found in accompanying product literature or you may contact your account manager for further details.

Warranties: Bosch warrants that the Product is free from defects in materials and workmanship for a period of three hundred and sixty-five (365) days from the date of purchase. The foregoing timeline begins to run upon the date of purchase, and shall not be stalled, tolled, extended, or suspended, for any reason whatsoever. This Product is also warranted to be free from cosmetic defects in material and workmanship (such as scratches of stainless steel, paint/porcelain blemishes, chip, dents, or other damage to the finish of the Product, for a period of thirty (30) days from the date of purchase or closing date for new construction. This cosmetic warranty excludes slight color variations due to inherent differences in painted and porcelain parts, as well as differences caused by kitchen lighting, product location, or other similar factors. This cosmetic warranty specifically excludes any display, floor, "As Is", or "B" stock appliances.

For more information on our entire line of products, go to www.bosch-home.com/us or call 1-800-944-2904