800 Series - Stainless Steel B26FT80SNS





B26FT80SNS Stainless Steel

The standard-depth French Door refrigerator offers large storage capacity and optimal freshness to keep your food fresher longer.

Features & Benefits

VitaFresh® refrigerators maintain optimal temperature and humidity.

MultiAirFlow cooling system boosts air circulation for even temperature.

LED lighting and transparent storage provide ideal visibility throughout.

Quick Ice speeds up the ice making process when more ice is needed.

Stainless SteelTouch® control panel for ease of use.

General Properties	
Water filter	Yes
Lighting	LED
Defrost process refrigerator section	Frost-free
Number of shelves – refrigerator	5
Adjustable shelves – refrigerator	4 half-width
Shelf material – refrigerator	Tempered glass
Type of shelves – refrigerator	Spill-proof glass
Flexible shelf	1 Storable partial shelf
Gallon storage bins	2
Covered dairy bin	1
Humidity control drawer	2 VitaFresh®
Defrost process freezer section	Automatic
Number of drawers – freezer	2
Ice maker	Yes
Quick ice	Yes
Capacity	
Total unit capacity (cu. ft.) – AHAM	24.8 cu. ft.
Refrigerator capacity (cu. ft.)	17.0 cu. ft.
Freezer capacity (cu. ft.)	7.8 cu. ft.





Technical Details	
Current (A)	15 A
Volts (V)	120 V
Frequency (Hz)	60 Hz
Power cord length (in.)	98"
Plug type	120V-3 prong
Dimensions & Weight	
Appliance dimensions (H x W x D) (in.)	69 3/4" x 35 5/8" x 32 15/32"*
Required cutout size (H x W x D) (in.)	69" x 36" x 30 1/8"
Net weight (lbs)	325 lbs
Efficiency	
Energy consumption (kWh/yr)	744 kWh
Accessories-Included	
Included	Egg tray, Ice storage bin, 1 Water Filter
Accessories—Ontional	

Accessories—Optional

BORPLFTR10

Replacement water filter (P/N 00740570)



Accessories: To purchase Bosch accessories, cleaners & parts please visit www.bosch-home.com/us/store or call 1-800-944-2904 (Mon to Fri 5 am to 6 pm PST, Sat 6 am to 3 pm PST).

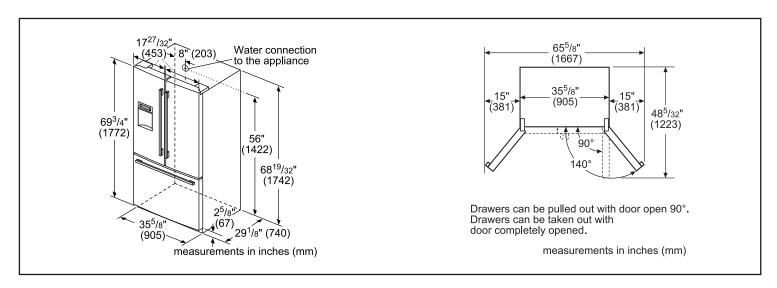
Notes: All height, width and depth dimensions are shown in inches. BSH reserves the absolute and unrestricted right to change product materials and specifications, at any time, without notice. Consult the product's installation instructions for final dimensional data and other details prior to making cutout.

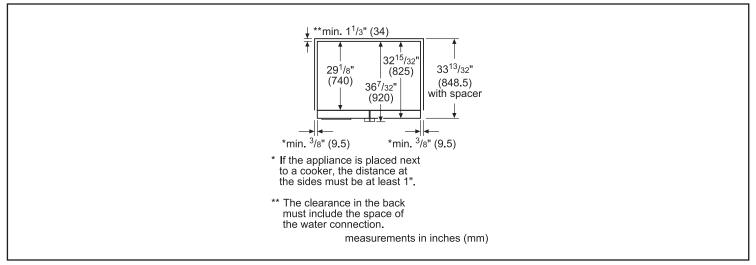
^{*}Measurement without handle, depth with handle is 36 7/32"

800 Series - Stainless Steel B26FT80SNS



Installation Details





Accessories: To purchase Bosch accessories, cleaners & parts please visit www.bosch-home.com/us/store or call 1-800-944-2904 (Mon to Fri 5 am to 6 pm PST, Sat 6 am to 3 pm PST).

Notes: All height, width and depth dimensions are shown in inches. BSH reserves the absolute and unrestricted right to change product materials and specifications, at any time, without notice. Consult the product's installation instructions for final dimensional data and other details prior to making cutout.

800 Series - Stainless Steel B26FT50SNS





B26FT50SNS Stainless Steel

The standard-depth French **Door refrigerator offers** large storage capacity and optimal freshness to keep your food fresher longer.

Features & Benefits

Easy clean stainless steel resists smudges and cleans easily.

MultiAirflow™ cooling system boosts air circulation for even temperature.

Energy Star® Qualified for Energy Efficiency.

LED lighting and transparent storage provide ideal visibility throughout.

Quick Ice speeds up the ice making process when more ice is needed.

General Properties	
Easy Clean Stainless Steel	Yes
Water filter	Yes
Lighting	Theater Design LED
Defrost process refrigerator section	Frost-free
Number of shelves – refrigerator	5
Adjustable shelves – refrigerator	4
Shelf material – refrigerator	Tempered glass
Type of shelves – refrigerator	Spill-proof glass
Flexible shelf	1 Storable partial shelf
Gallon storage bins	2
Covered dairy bin	1
Humidity control drawer	2 Crisper Drawers
Defrost process freezer section	Automatic
Number of drawers – freezer	2
Ice maker	Yes
Quick ice	Yes
Capacity	
Total unit capacity (cu. ft.) – AHAM	25.0 cu. ft.
Refrigerator capacity (cu. ft.)	17.2 cu. ft.
Freezer capacity (cu. ft.)	7.8 cu. ft.

Current (A)	15 A
Volts (V)	120 V
Frequency (Hz)	60 Hz
Power cord length (in.)	98"
Plug type	120V-3 prong
Dimensions & Weight	
Appliance dimensions (H x W x D) (in.)	69 3/4" x 35 5/8" x 32 15/32"*
Required cutout size (H x W x D) (in.)	69" x 36" x 30 1/8"
Net weight (lbs)	325 lbs
Efficiency	
Energy Star Qualified	Yes
Energy consumption (kWh/yr)	693 kWh
Accessories-Included	
Included	Bottle holder, Egg tray, Ice storage bin, 1 Water Filter
Accessories-Optional	

Technical Details

BORPLFTR10

Replacement water filter (P/N 00740570)









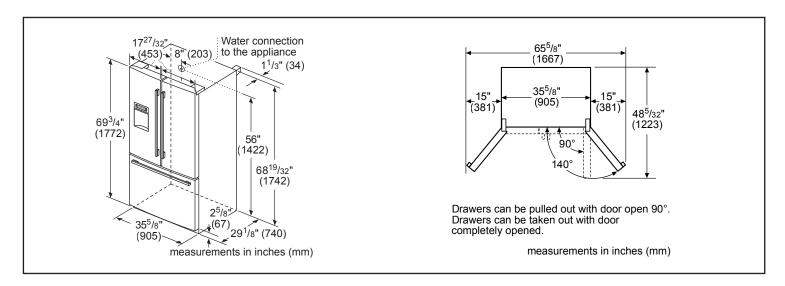
Accessories: To purchase Bosch accessories, cleaners & parts please visit www.bosch-home.com/us/store or call 1-800-944-2904 (Mon to Fri 5 am to 6 pm PST). Sat 6 am to 3 pm PST). Notes: All height, width and depth dimensions are shown in inches. BSH reserves the absolute and unrestricted right to change product materials and specifications, at any time, without notice. Consult the product's installation instructions for final dimensional data and other details prior to making cutout.

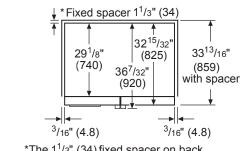
^{*}Measurement without handle, depth with handle is 36 7/32"

800 Series - Stainless Steel B26FT50SNS



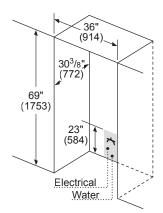
Installation Details





*The 1¹/s" (34) fixed spacer on back of appliance allows proper ventilation and space for the water connection.

measurements in inches (mm)



The 1¹/₃" (34 mm) fixed spacer on back of appliance allows proper ventilation and space for the water connection.

For installation next to a wall, leave a minimum gap of $3^3/4$ " (95.2 mm) on the wall side for opening the door.

It is recommended that you do not install the refrigerator near a heat source such as an oven or a range.

Maximum receptacle and water line height 23" (584 mm).

Add 63 /64" (25 mm) to appliance height dimension at front if leveling legs are fully extended.

measurements in inches (mm)

Accessories: To purchase Bosch accessories, cleaners & parts please visit www.bosch-home.com/us/store or call 1-800-944-2904 (Mon to Fri 5 am to 6 pm PST, Sat 6 am to 3 pm PST).

Notes: All height, width and depth dimensions are shown in inches. BSH reserves the absolute and unrestricted right to change product materials and specifications, at any time, without notice. Consult the product's installation instructions for final dimensional data and other details prior to making cutout.